

Getting started is easy — try it yourself today...

## **Step I: Download Qkr!**

On your Android phone or iPhone; iPad users can download iPhone app.





## Step 2: Register

Select your Country of Residence as 'Australia' and follow the steps to register

## **Step 3: Find our parish**

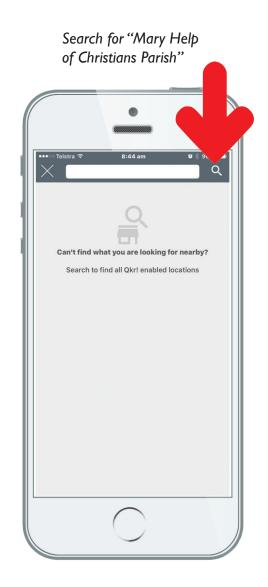
Our parish will appear in 'Nearby Locations' or search for

"Mary Help of Christians Parish"

## **Step 4: Register yourself**

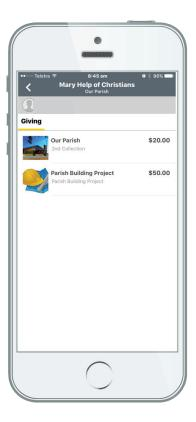
When first accessing our parish you will be prompted to add your contact details for our parish office information.

All payments made through the App will be registered with your details.

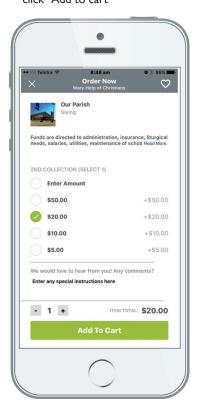


Click on the payment type your are requiring.

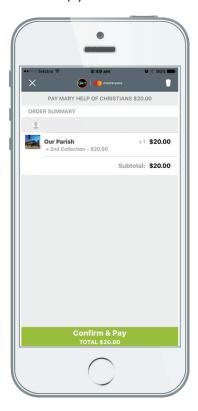




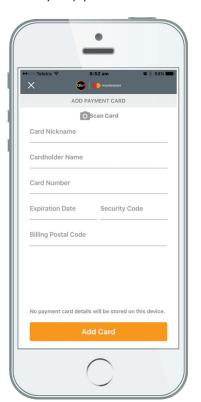
Select the payment type and click "Add to cart"



Click on checkout and confirm payment



Add a Visa or Mastercard and make your payment



Select icon on home screen to open menu to view receipts and maintain cards and personal details

